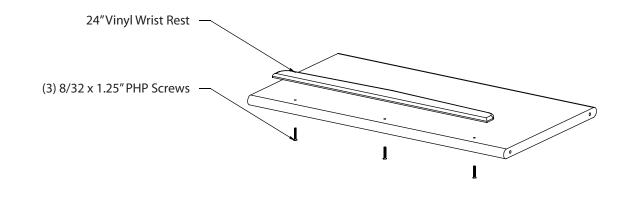


COS-MS-100 Manicure Table - ASSEMBLY INSTRUCTIONS



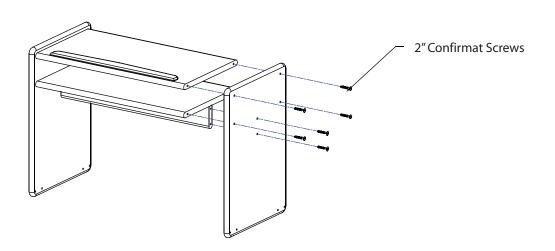
STEP 1

Attach vinyl wrist rest top top of work surface as shown.

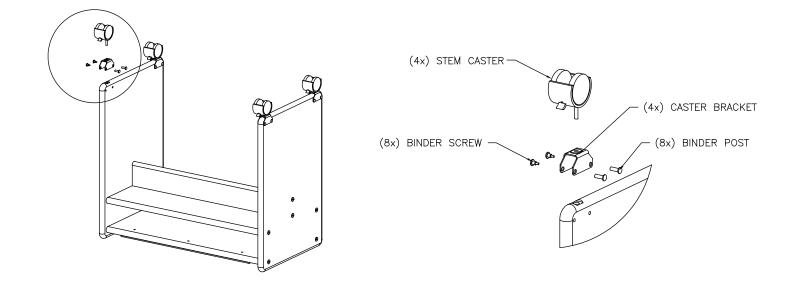


STEP 2

Assemble legs to top, lower shelf, and center support brace as shown.



STEP 3



STEP 4

Turn the table right side up.

Care and Cleaning:

Do not overload tables. Maximum weight is 125 lbs. Do not spill excessive amounts of liguids. Avoid prolonged exposure of harsh chemicals on laminate. Clean surfaces with mild detergent.

